

MF-7900 Series

High-speed, Cylinder-bed, Top & Bottom Coverstitch Machine



MF-7900D Series

Semi-dry-head, Cylinder-bed, Top & Bottom Coverstitch Machine



The MF-7900 Series is a newly developed coverstitch machine provided with lots of mechanisms for improving the seam quality.

It is provided with many different sewing-related mechanisms which contribute to improved seam quality, such as the new feed mechanism, and differential-feed micro-adjustment mechanism. In addition, the machine is provided as standard with a looper thread twining prevention mechanism for improved maintenance.

MF-7900 Series

High-speed, Cylinder-bed,
Top & Bottom Coverstitch Machine

MF-7900/UT_{Series}

Direct-drive, High-speed, Cylinder-bed,
Top & Bottom Coverstitch Machine with Needle- and Looper- Thread Trimmer

MF-7900D Series Semi-dry-head, Cylinder-bed,

MF-7900D/UT_{Series}


Semi-dry-head, Direct-drive, Cylinder-bed,
Top & Bottom Coverstitch Machine with Needle- and Looper-Thread Trimmer



Seam quality is improved!!

Thanks to the new feed mechanism, many different types of sewing are achieved.

The feed locus can be adjusted externally. The feed locus is now adjustable in terms of the vertical direction and horizontal direction, thereby improving responsiveness to sewing materials.



Micro-lifter mechanism


Elastic material or delicate material can be sewn with the presser foot kept slightly raised. This effectively helps reduce the degree of slippage, warpage and damage of the material.



Differential-feed micro-adjustment mechanism

It is possible to finely adjust the differential feed amount to a best-suited value for the material to be used. The differential feed ratio is constant even if the stitch length is changed.





JUKI's dry-head technology protects sewing products from being stained with oil.

With the excellent functions inherited from the MF-7900 Series, the MF-7900D is provided with a dry frame mechanism to eliminate the cause of oil stains. Stain removing work or re-sewing work is substantially reduced by protecting sewing products from being stained with oil, thereby improving the quality of finished products.

The frame no longer requires oiling.
Unlike the conventional models, the oiling mechanism inside the frame has been eliminated.
As a result, oil does not leak from the needle bar, presser bar or spreader shaft.

Dry-head technology has materialized a frame which does not need oiling.
The needle bar mechanism and spreader mechanism have been applied with a special surface treatment JUKI's unique special grease is used for lubrication. Grease-filled bearings have been adopted for the crank rod. These allow the machine's frame mechanism to

Environmental consciousness

Since oil stains on sewing products are reduced, the quantity of the use of stain remover generally used in sewing plants can be reduced.

demonstrate outstanding durability without being oiled.

*Dichlorofluoroethane (HCFC-141), which is generally used in oil stain cleaning fluid, is included in those chemicals which need to be reduced, so it is a substance; that can be much be ozone layer.



hine has been added.

Needle bar stroke conversion mechanism

By changing over the needle bar stroke, penetrating force of the needle as well as thread tension to fit heavy-weight materials (fleece, blankets) can be obtained. The needle bar stroke can be changed by adjusting the eccentric pin. (Changing of parts is not required. Factory-set at the time of delivery: 31mm; for sewing heavy-weight materials: 33mm)

the semi-dry head sewing machine increases its sewing speed to

Simplified maintenance mechanism

The looper thread twining prevention mechanism has been improved and is provided as standard for the sewing machine.

In the case of looper thread breakage, the looper thread twining prevention mechanism is activated to trim the looper thread before the thread twines on the looper thread cam. In this way, the looper thread twining prevention mechanism prevents the looper thread from twining on the looper thread cam. In addition, the looper thread cam, which has been incorporated in the sewing machine, has been changed so that it is mounted outside of the sewing machine. The externally-mounted looper thread cam promises improved maintainability.



Commercially-available gauge components are applicable with no additional work.

As a result of the commonality of components, commercially-available components (presser foot, throat plate and needle clamp) are now applicable and easily obtainable.

All of the sewing machines with a thread trimmer are provided with a direct-drive motor.

The direct-drive motor system has been adopted by all of the sewing machines with a thread trimmer. As a result, the sewing machine starts up swiftly and promises increased stop accuracy, thereby demonstrating improved responsiveness. In addition, the machine is no longer provided with a V-belt. This means that the adoption of the direct-drive motor is also effective in the elimination of belt shavings. Power is directly transmitted from the motor to the sewing machine, thereby contributing to reduced power consumption. (This sewing machine reduces power consumption by 27% as compared with the conventional models.)



Servomotor
MF7823/UT22/SC510

Direct-drive motor
MF-7923/UT57/SC921/CP18

Power
consumption
Reduced by
27%

2



















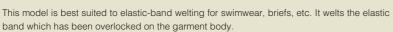
List of subclass machines

Application	Seam	Model No.	Number of needles	Number of threads	Needle gauge (mm)	Stitch length *1 (mm)	Differentialfeed ratio *2	Presser foot lifting amount *3 (mm)	Max. sewing speed (sti/min)*4
		MF-7922-U11-B**	2	4	3.2,4.0,4.8				6,500
	1	MF-7923-U11-B**	3	5	5.6,6.4		1:0.9~1:1.8 (1:0.6~1:1.1)		0,000
MF-7900/U11		MF-7923-U11-B**/PL12, PL13		Ů	0.0,0.4				5,000
Universal type		MF-7922-U11-B48/UT51	2	4	4.8	0.9~3.6		5 (8)	6,000
(basic type)		MF-7923-U11-B**/UT51, UT53, UT57 MF-7923-U11-B**/UT59	3	5 5.6.6	5.6,6.4	0.5-3.0		0 (0)	6,000
		MF-7923-U11-B**/UT52/PL12 MF-7923-U11-B**/UT57/PL13	3	5	5.0,0.4				5,000
		MF-7922D-U11-B40	2	4	4.0				
MF-7900D/U11 Universal type (basic type)		MF-7923D-U11-B** MF-7923D-U11-B**/UT51, UT57 MF-7923D-U11-B**/UT59	3	5	5.6,6.4	0.9~3.6	1:0.9~1:1.8 (1:0.6~1:1.1)	5 (8)	5,000
		MF-7923D-U11-B**/UT57/PL12							











List of subclass machines

Application	Seam	Model No.	Number of needles	Number of threads	Needle gauge (mm)	Stitch length *1 (mm)	Differentialfeed ratio *2	Presser foot lifting amount *3 (mm)	Max. sewing speed (sti/min)*4
MF-7900/H11 Elastic band welting		MF-7923-H11-B**/PL12 MF-7923-H11-B**/PL13 MF-7923-H11-B**/UT52, UT57/PL12 MF-7923-H11-B**/UT57/PL13	3	5	5.6,6.4	0.9~3.6	1:0.9~1:1.8 (1:0.6~1:1.1)	5 (8)	5,000
MF-7900D/H11 Elastic band welting		MF-7923D-H11-B**/UT57/PL13							

¹ Stitch length can be adjusted to 4.5mm at the maximum. 12 Differential ratio can be switched by adjustment.
3 The numeric value indicates the lifting amount of the presser foot for top and bottom coverstitch. The numeric value given in parentheses indicates the lifting amount of the presser foot for bottom coverstitch. 14 stiffmin's stands for "Stitches per Minute."

H22,H23 For hemming (with left hand fabric trimmer)







This model is best suited to hemming processes for sleeves and the bottoms of T-shirts, Polo shirts, etc. It comes with a left hand fabric trimmer for trimming fabric in parallel, at all times, to the seam with consistency. The upper knife stroke can be adjusted with ease.





★:The world's fastest ewing machine with left hand

List of subclass machines

Application	Seam	Model No.	Number of needles	Number of threads	-I I- Needle gauge (mm)	Stitch length *1 (mm)	Differentialfeed ratio *2	Presser foot lifting amount *3 (mm)	Max. sewing speed (sti/min)*4
		MF-7922-H22, H23-B** MF-7922-H22, H23-B48/MC40	2	4	4.0,4.8				
MF-7900/		MF-7923-H22, H23-B** MF-7923-H22, H23-B**/MC40	3	5	4.8 5.6,6.4	0.9~3.6	1:0.9~1:1.8 (1:0.6~1:1.1)	5 (8)	6,000★
H22,23 For hemming (with left hand fabric		MF-7922-H22, H23-B48/UT51, UT57 MF-7922-H22, H23-B48/UT57/MC37	2	4	4.8				
trimmer)		MF-7922-H23-D40/UT59/MC37			4.0	0.9~3.6	1:0.9~1:1.8	5 (8)	6,000*
		MF-7923-H22, H23-B**/UT51, UT57, UT59 MF-7923-H22, H23-B**/UT57/MC37 MF-7923-H22, H23-B**/UT59/MC37	3	5	5.6,6.4	0.0 0.0	(1:0.6~1:1.1)	3 (3)	
		MF-7923D-H22, H23-B56 MF-7923D-H22, H23-B56/MC40	3	5	5.6,6.4				
MF-7900D/		MF-7922D-H22, H23-B48/UT57/MC37			4.8		1:0.9~1:1.8 (1:0.6~1:1.1) 5 (8)		
H22,23 For hemming (with left hand fabric		MF-7922D-H22, H23-D40/UT57/MC37 MF-7922D-H23-D40/UT57, UT59/MC37	2	4	4.0	0.9~3.6		5 (8)	5,000
trimmer)		MF-7923D-H22, H23-B**-UT51, UT57 MF-7923D-H22, H23-B**-UT57/MC37 MF-7923D-H22, H23-B**-UT59/MC37	3	5	5.6,6.4				


¹ Stitch length can be adjusted to 4.5mm at the maximum. "2 Differential ratio can be switched by adjustment.
3 The lift of the presser foot is 5mm for the top and bottom coverstitch machine, and 8mm for the bottom coverstitch machine. "4 "sti/min" stands for "Stitches per Minute."

and sliding presser foot,





The machine is best-suited for the hemming of stretchy new material such as T-shirts, underwear and sportswear, etc. The machine produces seams with no semi-cylindrical swells by performing sewing while making the feeding lengths of the right and left needle threads equal. The sliding presser foot prevents the material hem from twisting during sewing and further eliminates oblique-feeding of the material in terms of its texture.





List of subclass machines

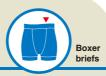
Application	Seam	Model No.	Number of needles	Number of threads	Needle gauge (mm)	Stitch length *1 (mm)	Differentialfeed ratio *2	Presser foot lifting amount *3 (mm)	Max. sewing speed (sti/min)*5
MF-7900D/ H24,25		MF-7922D-H24, H25-E**/UT57,UT59/MC37	2	5	3.2,4.0	0.9~3.6	1:0.9~1:1.8	5 (8)	5,000
For hemming (with left hand fabric trimmer, for extra light-weight materials)		MF-7923D-H24, H25-E**/UT57,UT59/MC37	3	5	5.6,6.4	0.9~3.6	(1:0.6~1:1.1)	5 (6)	3,000

¹ Stitch length can be adjusted to 4.5mm at the maximum. "2 Differential ratio can be switched by adjustment.
'3 The lift of the presser foot is 5mm for the top and bottom coversitich machine, and 8mm for the bottom coversitich machine, and 8mm for the bottom coversitich machine, and 8mm for the bottom coversitich machine, "4 Sliding presser foot with 1425" 5 "stilm", stands for "Stitches per Minute."

¹ Stitch length can be adjusted to 4.5mm at the maximum. 2 Differential ratio can be switched by adjustment.
3 The lift of the presser foot is 5mm for the top and bottom coverstitch machine, and 8mm for the bottom coverstitch machine. 4 sti/min* stands for Stitches per Minute.

For elastic band attaching (with right hand fabric trimmer and tension roller)







This model is best suited to endless flat elastic band sewing processes for briefs, boxer briefs, etc. The right hand fabric trimmer trims the fabric, even at a multi-layered joined part, to produce a beautiful finish with the seam and fabric edge aligned with consistency. Cloth cutting knife can be detached with one touch operation in case of sewing without using the knife.





List of subclass machines

Elot of oabolace		100							
Application	Seam	Model No.	Number of needles	Number of threads	Needle gauge (mm)	Stitch length *1 (mm)	Differentialfeed ratio *2	Presser foot lifting amount *3 (mm)	Max. sewing speed (sti/min)*4
		MF-7922-E11-B40/PL12/MC40	2	4	4.0				
MF-7900/E11		MF-7923-E11-B**/PL12/MC40 MF-7923-E11-B**/PL13/MC40		5	5.6,6.4	0.9~3.6	1:0.9~1:1.8	5 (7)	5,000
Elastic band attaching (with right hand fabric trimmer)		MF-7913-E11-B56/UT55,UT56/PL12/MC37 MF-7913-E11-B56/UT55/PL13/MC37	3	4	5.6	0.9~3.6	(1:0.6~1:1.1)	5(/)	
		MF-7913-E11-B**/UT56/PL13/MC37			5.6,6.4				
MF-7900D/E11 Elastic band attaching (with right hand fabric trimmer)		MF-7913D-E11-B56/UT56/PL13/MC37	3	4	5.6	0.9~3.6	1:0.9~1:1.8 (1:0.6~1:1.1)	5 (7)	5,000

- 1 Stitch length can be adjusted to 4.5mm at the maximum. *2 Differential ratio can be switched by adjustment.
 3 The numeric value indicates the lifting amount of the presser foot for top and bottom coverstitch. The numeric value given in parentheses indicates the lifting amount of the presser foot for bottom coverstitch.
 4* stifmin's stands for *Stitches per Minute.*

E22

band attaching

(with manual binder and tension roller)

band attaching (with air binder and tension roller)







This model is best suited for sewing elastic bands on briefs. E22 is opened / closed with the knee lever and E23 is opened / closed with the knee switch. The machine comes provided as standard with a tension roller to smoothly sew elastic bands on different-sized garment bodies. The machine flexibly adapts to varving elasticities due to its soft seams.



List of subclass	machir	nes							
Application	Seam	Model No.	Number of needles	Number of threads	Needle gauge (mm)	Stitch length *1 (mm)	Differentialfeed ratio *2	Presser foot lifting amount *3 (mm)	Max. sewing speed (sti/min)*4
MF-7900/ E22,23 For endless spandex elastic band attaching		MF-7923-E22-B**/PL13 MF-7923-E23-B**/PL13 MF-7923-E22-B**/UT52/PL13 MF-7923-E23-B**/UT57/PL13	3	5	5.6,6.4	0.9~3.6	1:0.9~1:1.8 (1:0.6~1:1.1)	6 (7)	5,000

1 Stitch length can be adjusted to 4.5mm at the maximum. *2 Differential ratio can be switched by adjustment.
3 The numeric value indicates the lifting amount of the presser foot for top and bottom coverstitch. The numeric value given in parentheses indicates the lifting amount of the presser foot for bottom coverstitch.
4* sti/min' stands for *Stitches per Minute.*


Device

UT51

Electromagnetic needle thread / looper thread trimming device / Auto-lifter

It is an electromagnetic needle thread / looper thread trimming device / Auto-lifter. The machine does not need an air compressor to achieve easy layout changing.







2 Thread trimmer drive mechanism magnet

UT52

Electromagnetic needle thread / looper thread trimming device / Auto-lifter

It is an electromagnetic needle thread / looper thread trimming device / Auto-lifter with cloth puller.



Electromagnetic needle thread / looper thread trimming device



Presser lifter drive mechanism magne 2 Thread trimmer drive mechanism magnet

UT53

Electromagnetic type bottom thread trimming device + Electromagnetic type wiper / Auto-lifter

This is an electromagnetic type bottom thread trimming device / auto-lifter. It is used for processes which do not need top covering.



UT55

Pneumatic type bottom thread trimming device + **Electromagnetic type wiper / Auto-lifter**

This is a pneumatic type bottom thread trimming device / auto-lifter. It is used for processes which do not need top covering.

UT56

Pneumatic type bottom thread trimming device + Air blow type wiper / Auto-lifter

This is a pneumatic type bottom thread trimming device / auto-lifter. It pneumatically handles the needle thread (i.e, places the needle thread above the presser foot) instead of the mechanical wiper.

Pneumatic type needle thread / looper thread trimming device / Auto-lifter

It is a pneumatic type needle thread / looper thread trimming device Auto-lifter. Since the automatic lift of the presser foot and automatic thread trimming can be activated by lightly depressing the pedal, work efficiency is dramatically increased. The air blow type wiper is supplied with the sewing machine as an accessory.



Pneumatic type needle thread



Presser lifter drive mechanism air cylinder 2 Thread trimmer drive mechanism air cylinder

UT59 cannot be attached to the machine as a device. Please order with the machine head.

Pneumatic type top and bottom thread trimming device with thread-fray-prevention function

It is the state-of-the-art function to make the thread-fray-prevention at the end of sewing more reliable.







New cloth guide / The new cloth guide helps the machine perform hemming while keeping the hem

*When you order UT59, the short stitch device (SS11) is included.

Device

SS11

Short stitch device: Part No.70004376

This is a device for preventing the thread from coming undone at the end of sewing. The device is able to sew condensation stitches by the number specified as desired. It prevents the needle thread from being poorly tensed, which is likely to occur in cases where the amount of condensation is reduced.



The needle thread tightening mechanism helps produce well-tensed seams even when the machine performs short stitching.



The short stitch pitch can be adjusted with ease.

PL12

Cloth puller : Gear type

This is a gear type cloth puller. It helps feed difficult-to-feed materials to assist smooth sewing.



PL13

Cloth puller : Flat type

This is a flat type cloth puller. It helps feed soft material which requires a higher feeding force to assist sewing. (Example: Hemming)



<u> MC37·MC40</u>

Pneumatic cloth chip suction device

MC37 (solenoid valve type) : Part No.70004432, MC40 (mechanical valve type) : Part No.70004434

Compressedair / Air consumption (with automatic thread trimmer)

Device	Top and bottom thread trimmer Auto-lifter	Bottom thread trimmer Auto-lifter	Air blow type wiper	MC37 MC40	Air consumption dm³/min (ANR)	Compressed air MPa
UT55	_	•	_	•	456	0.5
LITEC	_	•	•	_	182	0.5
UT56	_	•	•	•	637	0.5
	•	_	_	_	0.7	
LITEZ LITEO	•	_	•	_	182	0.5
UT57, UT59	•	_	_	•	456	0.5
	•	_	•	•	637	

JUKI ECO PRODUCTS

The MF-7923U11B56/UT57 is an eco-friendly product which complies with JUKI ECO PRODUCTS standards for protecting the environment.



- This sewing machine reduces power consumption by 27% as compared with the conventional models.
- The sewing machine complies with the "Juki Group Green Procurement Guidelines" on the use of hazardous substances, which is stricter than other restrictions, such as those of the RoHS Directive.

For details of JUKI ECO PRODUCTS, refer to : $http://www.juki.co.jp/eco_e/index.html$

*The RoHS Directive is an EU Directive limiting the use of 6 hazardous substances (lead, hexavalent chromium, mercury, cadmium, PBB and PBDE) in electrical and electronic equipment.

The Juki Green Procurement Guideline is the voluntarily established criteria to eliminate not only the aforementioned six substances, but also other ones which also adversely affect the environmen

SPECIFICATIONS (U11, H11, H22, H23, H24, H25, E11, E22, E23)

Model name	MF-7900 series	MF-7900D series
Stitch type	2-needle/3-needle top and bottom covering stitch	2-needle/3-needle top and bottom covering stitch
Needle	UY128GAS (#	10S) #9~#12S
Lift of the presser foot	5mm (with top and botto 8mm (with bottom coveri	
Stitch pitch adjustment	Ву	dial
Differential feed adjustment	By micro-adjustr	nent mechanism
Lubrication	Automatiac	Automatic (frame: no lubrication)
Lubricating oil	JUKI Machine Oil 18 (e	equivalent to ISO VG18)
Feed dog inclination adjustment	Provided a	s standard
Micro-lifter	Provided a	s standard
Needle gauge (mm)	3.2, 4.0, 4	.8, 5.6, 6.4
Needle bar stroke	U11, H11, H22, H23, E11: Provided as standard: 31mm: at the time of delivery / When sewing a heavy-weight material: 33mm	U11, H22, H23, H24, H25, E11: Provided as standard: 31mm: at the time of delivery / When sewing a heavy-weight material: 33mm
converting function	E22, E23: Provided as standard: 33mm: at the time of delivery / When sewing a heavy-weight material: 35mm	_
Silicon oil tank for needle tip and needle thread	Provided as	standard
Cartridge oil filter	Provided as	standard
Power requirement / Power consumption	Single-phase 100~12 3-phase 200~240V / 500VA (with	
U11	41kg (without device), 49kg (with UT51)	, 51kg (with PL/UT52), 44kg (with UT57)
H11 (with PL)	43kg (without device), 51kg (with UT52)	, 46kg (with UT57)
Weight of the H22, H23	42kg (without device), 50kg (with UT51)	, 45kg (with UT57)
machine head H24, H25	_	46kg (with UT57), 46kg (with UT59)
E11 (with PL)	44kg (without device), 48kg (with UT55)	, 47kg (with UT56)
E22, E23 (with PL)	43kg (without device), 51kg (with UT52)	, 46kg (with UT57)

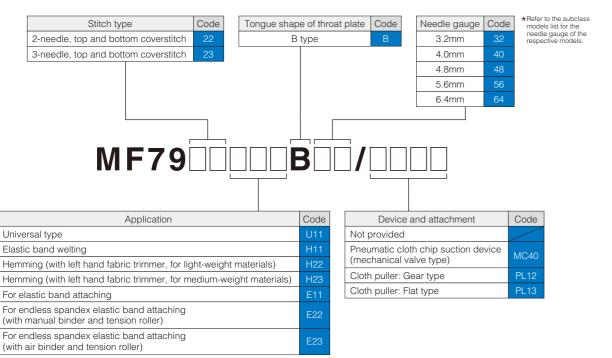
WHEN YOU PLACE ORDERS

Please note when placing orders, that the model name should be written as follows:

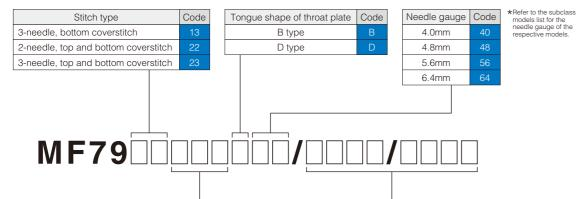
MF-7900

■ Machine head

Without automatic thread trimmer



With automatic thread trimmer (Direct-drive motor)



Thread trimming device

Electromagnetic type top and bottom thread trimming device

Electromagnetic type top and bottom thread trimming device

Electromagnetic type bottom thread trimming device +

Pneumatic type top and bottom thread trimming device

Pneumatic type top and bottom thread trimming device

Pneumatic cloth chip suction device (electromagnetic valve type)

Pneumatic type bottom thread trimming device +

Pneumatic type bottom thread trimming device +

Electromagnetic type wiper

Electromagnetic type wiper

with thread-fray-prevention function

Air blow type wiper

Cloth puller: Gear type

Cloth puller: Flat type

Application	Code			
Universal type	U11			
Elastic band welting				
Hemming (with left hand fabric trimmer, for light-weight materials)				
Hemming (with left hand fabric trimmer, for medium-weight materials)				
For elastic band attaching				
For endless spandex elastic band attaching (with manual binder and tension roller)	E22			
For endless spandex elastic band attaching (with air binder and tension roller)	E23			

Control box

SC-921B

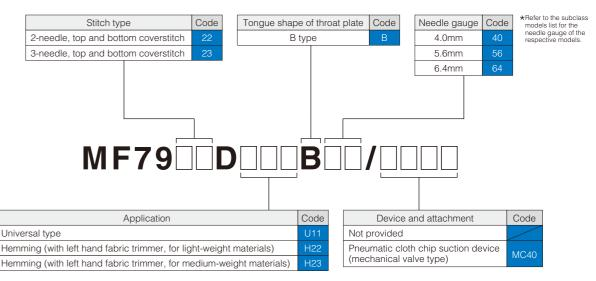
■ Operation pane

CP-18B

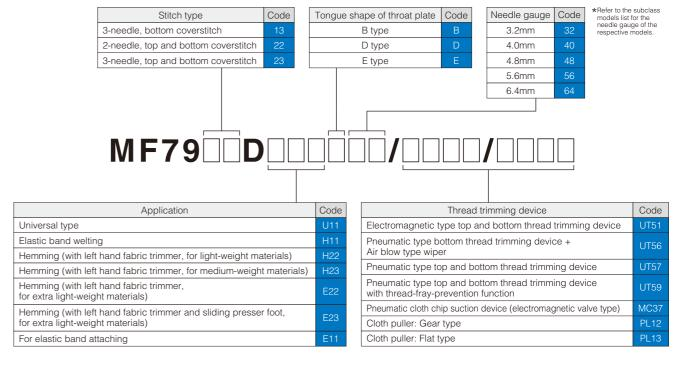
MF-7900D (Semi-dry-head)

■ Machine head

Without automatic thread trimmer



With automatic thread trimmer (Direct-drive motor)



■ Control box

SC-921B

■ Operation panel

CP-18B



Registered Organization : JUKI CORPORATION Head Offit The Scope of the Registration : The activities of rese development, design, sales, distribution, and mainte-services of industrial sewing machines, household se machines and industrial robots, etc., including sales maintenance services of data entry systems.



2-11-1, TSURUMAKI, TAMA-SHI, TOKYO 206-8551, JAPAN PHONE: (81) 42-357-2254 FAX: (81) 42-357-2274

http://www.juki.com

* Specifications and appearance are subject to change without prior notice for improvement.

* Read the instruction manual before putting the machine into service to ensure safety.

This catalogue prints with environment-friendly soyink on recycle paper.

JUKI ITALIA S.p.A. 20020 Lainate MI - Via Bergamo, 4 Tel. 02937579.1 - Fax uffici 0293570164 Fax ricambi 0293571066

http://www.juki.it - E-mail: info@juki.it